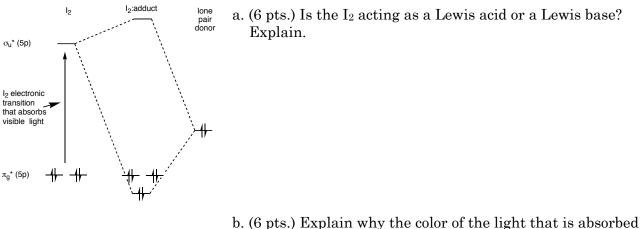
Name CHEM 0211 (Adv Inorga	nic)		Fest 4 (12/12) Fall 2012
1. Explain how trimethy (b. 8 pts.) Lewis base.	amine, N(CH ₃) ₃	, can act as a (a. 8 pts) Brønsted-Lowry base a	and a 1
			2
			3
			4
			5
			6
2. MO diagrams for BH_3	and NH₃ are dra	awn below.	7
e' a ₂ "	e a ₁	a. (4 pts.) In the reaction of BH ₃ and NH ₃ to form H ₃ BNH ₃ , which molecule acts as the Lewis base?	
a ₁ '	_ ∯ a ₁	b. (4 pts.) In the reaction of BH ₃ with NH ₃ t form H ₃ BNH ₃ , which molecule acts as the Lewis acid?	
e' 	╶╫╴╶╫╴╺	c. (8 pts.) Circle and label (with names) the MO's that participate in the formation of the acid-base adduct.d. (6 pts.) Draw the new MO's that form when the adduct forms. Ignore all MO's not directly involved in adduct formation	

______ a₁

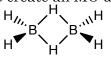
 $\rm NH_3$

3. Iodine absorbs light because an electron can be promoted from a π_g^* orbital to the σ_u^* orbital.

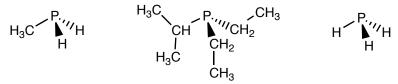


- changes when the I_2 acceptor-donor complex forms.

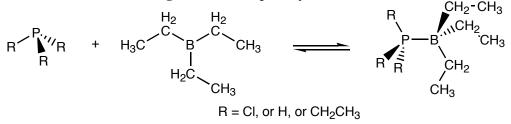
4. (10 pts) Describe the bonding in B_2H_6 ; that is, describe whether the lines in the following structure indicate classical two-center two-electron bonds, and if the don't describe what the lines might mean. It is not necessary to create an MO diagram.



5. a. (8 pts.) Ignoring any solvent effects which of the following molecules would be the best at attracting protons. Explain your choice.



b. (8 pts.) Which of the phosphines below would produce a reaction with the largest equilibrium constant if used in the following reaction. Explain your choice.



- 6. In crystals of zinc blende, one of two crystalline forms of ZnS, the zinc atoms occupy tetrahedral holes of a face-centered cubic crystal of sulfide ions.
- a. (8 pts.) Describe the environment around each b. (8 pts.) Draw a sketch of one face of the unit cell for a zinc blende zinc sulfide crystal. Label the atoms
 representation (wedge and dashed bond) of a zinc ion and the sulfide ions in the zinc ion's coordination sphere.
 b. (8 pts.) Draw a sketch of one face of the unit cell for a zinc blende zinc sulfide crystal. Label the atoms

- 7. Two energy level diagrams are drawn below. One is a diagram for a semiconductor, the other is a diagram for a doped semiconductor. The empty rectangles represent empty bands, the rectangles with lines indicate bands filled with electrons.
 - a. (6 pts.) Label the valence and conduction bands in the undoped material.
 - b. (6 pts.) Is the doped semiconductor an n-type or a ptype semiconductor. Explain your response.

c. (6 pts) If the undoped material is silicon, would the dopant be consistent with a gallium or arsenic dopant?

d. (8 pts.) Describe two ways that a semiconductor can be made to conduct.