

Retirement Planning Guide

2024-2025



Updated 05/10/24



Planning for Retirement

Retiring from state service requires advance planning. It is recommended to start the process no later than 6 months prior to your planned retirement date.

180 – 90 days prior	60 days prior	30 days prior
Get educated about retirement options & GIC retiree benefits	Choose GIC retiree health, dental, or optional life plans	One-time deferred comp deductions for vacation and sick buyouts
Notify the university of retire date no later than 90 days out	Medicare eligibility and enrollment	Change email and address in HRCMS
Submit retirement application to MSERS or ORP	Social Security windfall and government pension offset impacts and notifications	Prepare for final wages & paid leave buyouts



Your Westfield State University HR Benefits Team is available to assist you! <u>Benefits@westfield.ma.edu</u> or (413) 572-8476



Planning for Retirement with MSERS

The Massachusetts State Employees Retirement System (MSERS) is a Defined Benefit (Pension) program that provides lifelong, monthly payments.

The complete **MSERS Retirement Benefit Guide** can be found online at: https://www.mass.gov/doc/msers-retirement-benefit-guide-o/download

Retirement Information for Active Members (MSRB):

 $\underline{https://www.mass.gov/retirement-information-for-active-members-\underline{msrb}}$

- Forms
- Calculate Your Estimated Pension Benefits
- Ready to Retire Checklist
- Creditable Service
- Service Purchase Buybacks
- Retirement Allowance Options A, B, or C

Register for a **NEARING RETIREMENT Webinar** with presentations by the Massachusetts State Retirement Board (MSRB) and 457b Smart Plan:

https://www.mass.gov/service-details/smart-retirement-beyond-virtual-webinars-msrb







Planning for Retirement with MSERS

Calculate Your Estimated Pension Benefits

https://www.mass.gov/service-details/how-to-calculate-your-estimatedpension-benefits-msrb

- Online Pension Estimate Calculator
- Paper Pension Estimate Request Form

Group 1 Retirement Percentage Estimate Charts

- For Members-In-Service Hired BEFORE 04/02/12
- For Members-In-Service Hired ON or AFTER 04/02/12

Understand Your Allowance Options (A, B, or C)

https://www.mass.gov/service-details/allowance-options-a-b-and-cmsrb





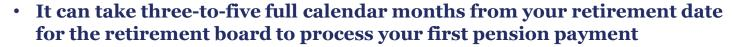


Planning for Retirement with MSERS [cont.]

Important to consider when selecting a retirement date

- **Your age** impacts your annual pension until you reach the maximum age factor (or max Option A pension percentage)
- Pension payments do not keep up with the cost of living
 - ➤ Cost of Living Adjustments (COLA) apply to only the first \$13,000 of your annual pension
 - Cost of Living Adjustments (COLA) applies only after you have been retired for at least one full fiscal year (July 1-June 30) and dependent on state legislature vote





- ➤ The first payment is retroactive to your retirement date
- ➤ It is important to have an income source in the interim
- > GIC will invoice you directly by mail for Health, Dental, and Life insurance premiums during this period or you may pay directly via your MyGICLink online portal



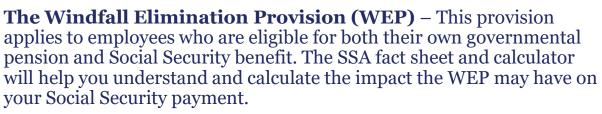


Planning for Retirement with MSERS [cont.]

Pension and Social Security Benefits

As an employee of the Commonwealth of MA, you do not contribute to or earn credits towards Social Security during your employment. If you qualify for both a Social Security benefit (from prior employment or a spouse), as well as a MSERS pension at retirement, your Social Security benefit may be reduced.

https://www.ssa.gov/benefits/retirement/planner/gpo-wep.html



- Windfall Elimination Provision Fact Sheet: https://www.ssa.gov/pubs/EN-05-10045.pdf
- Windfall Elimination Provision Calculator: https://www.ssa.gov/benefits/retirement/planner/anyPiaWepjs04
 https://www.ssa.gov/benefits/retirement/anyPiaWepjs04
 https://www.ssa.gov/benefits/retirement/anyPiaWepjs04
 https://www.ssa.gov/benefits/retirement/anyPiaWepjs04
 https://www.ssa.gov/benefits/retirement/anyPiaWepjs04
 <a href="https://www.ssa.gov/benefits/retirem







Planning for Retirement

with MSERS



Pension and Social Security Benefits

Government Pension Offset (GPO) – If you are eligible for Social Security benefits on your spouse's record, and are eligible for MSERS pension or GPO, it may reduce your spousal Social Security benefits. The SSA fact sheet and calculator below will help you understand and calculate the impact the GPO may have on your Social Security payment.

- Government Pension Offset Fact Sheet: https://www.ssa.gov/pubs/EN-05-10007.pdf
- Government Pension Offset Calculator: https://www.ssa.gov/benefits/retirement/planner/gpo-calc.html

Pension Verification Letter – is an official letter from the Massachusetts State Retirement Board which verifies your monthly pension income earnings. The Social Security Office will require this information when you apply for social security benefits.

• How to request a Pension Verification Letter: https://www.mass.gov/howto/how-to-request-a-pension-verification-letter





Planning for Retirement with MSERS [cont.]

Deferred Retirement with MSERS

- If you leave state employment after *vesting*, you can defer your retirement and begin to draw your pension at a later date.
- Your pension will be calculated based on your age when you begin drawing the pension.
- GIC health insurance is available during the deferral period at 100% of premium cost.
- There is no retirement payout of 20% of unused sick leave with deferred retirement.
- If you die while under deferred retirement and/or COBRA coverages, your survivors are <u>not</u> eligible for survivor benefits with GIC.









Submit Your MSERS Pension Application

When you are ready to begin the retirement process, please reach out to HR Benefits communicating your intent to retire at least 90 days out from your planned retirement date.

The Superannuation Retirement Application

- Download the form: https://www.mass.gov/doc/application-for-voluntarysuperannuation-retirement/download
- For complete instructions on how to complete this form: https://www.youtube.com/watch?v=8jC9rvJaCz4

The HR Benefits team is happy to review your application prior to mailing for completion.



APPLICATION PROCESS:

If you are actively employed or on a leave of absence you may file your application to retire within 120 days before the date you plan to retire. You may also file your application within 60 days after you separate from service and use your separation date as your retirement date. If we receive your application more than 60 days after your last day on the payroll, your effective retirement date will be 15 days from the date we receive you

Please note, as your eligibility to receive any actual retirement benefit and the amount of a benefit will be finally determined as your application is reviewed, we encourage you to contact our office several months before your retirement date so we may review with you information including, but not limited to, the

- The amount of creditable service you have accrued;

 What amounts paid to you qualify as "regular compensation" to be included in your benefit calculation
- Whether any salary increases are within statutory (anti-spiking) limits

You should contact the State Retirement Board if:

- doubled between any two consecutive years; or,
- In determining the 3-year or 5-year salary average your regular compensation in any year exceeds the average of the regular compensation of the previous two years by more than 10%.

Also, any requests to withdraw your application, change your retirement date, or change your benefit option must be made in writing and received by the State Retirement Board prior to the effective date of retiremen listed on your original application.

ne State Retirement Board strongly recommends that you **file your retirement application at least 30 to 60** year davance of leaving your position. Once your effective date of retirement has passed you may not lange your retirement option nor may you change your date of retirement.

Additional information on the retirement process is available on our website, www.mass.gov/retireme

You cannot make any changes to your retirement once your retirement date has passed. Choose your retire ment option and date carefully. You can withdraw your application up to 5:00 p.m. on the date of your choser retirement date (must be a business day, Monday - Friday).

Regular monthly benefit payments may only be issued on the last business day of each month. In many case first payments are generally received approximately 120 days after your retirement date and are retroactive to

Please see page 2 for further information and Application Process Checklist.






Planning for Retirement with *ORP*

Retirement Income with the Optional Retirement Plan (ORP)

- Participants are eligible to draw benefits from the ORP any time after termination of employment with the Commonwealth.
- Retirement Income with ORP is based on your total accumulated balance
- Plan offers variety of payment methods including:
 - » Full or partial lump sum
 - » Lifetime annuity income for yourself/another person
 - » Systematic payments
 - » Payments over a fixed period
 - » Interest-only payments
 - » Any combination of the above











Applying for Retirement with ORP

ORP Benefit Application Process

When you are ready to retire and begin distributions from the ORP, visit the Massachusetts Board of Higher Education plan administrator webpage at:

https://www.mass.edu/forfacstaff/orp/benefitapplication.asp



The plan administrator has developed a Retiree Checklist to help participants prepare for the transition to a retiree (for GIC purposes).

 Retiring participants should complete the checklist and send it to the plan administrator with their (completed) provider's application for their retiree income.
 Participants can contact the plan administrator any time with questions they may have about the checklist.





https://www.mass.edu/forfacstaff/orp/retireechecklist.asp



Applying for Retirement with ORP [cont.]

Additional things to consider for ORP retirement

Post Employment Benefits with the GIC:

https://www.mass.edu/forfacstaff/orp/postemployment.asp

Tax Impacts

Learn more about tax issues related to ORP distributions: https://www.mass.edu/forfacstaff/orp/taxissues.asp

Social Security Offset Programs

https://www.mass.edu/forfacstaff/orp/socialsecurity.asp

Contacts: https://www.mass.edu/forfacstaff/orp/contacts.asp







Health Insurance Benefits

Health Insurance Transition at Retirement

- Your current GIC employee insurance coverage will remain in effect through the last day of the following month after your retirement date. On the first of the following month, your retiree health insurance becomes effective with no gap in coverage. This is contingent on *timely* enrollment.
- The GIC will direct bill you for any required premiums due after your final regular paycheck, prior to deductions being taken from your pension payment. This deduction usually begins in 2nd or 3rd pension payment.
- If you do not have the GIC health insurance coverage as an active employee, or are retiring at a later date, you may enroll in GIC Retiree health insurance using MyGICLink at: https://www.mass.gov/mygiclink-member-benefits-portal.

GIC Retiree Health Insurance Benefits

- Both MSERS and ORP retirees may continue to purchase health insurance through the MA Group Insurance Commission (GIC).
- Retirees currently pay 20% of premium (this includes basic life insurance).
- If you are under age 65 at retirement, you can maintain the same GIC health insurance plan that you carried as an active employee or you may elect to choose another health insurance plan at retirement.
- If you plan to relocate to another state after retirement, you may need to change your health insurance plan. Review the GIC Benefits Guide for your options.
- The GIC will direct bill you for the premium for at least 3 months until your pension payments or ORP distributions begin.





Health Insurance Benefits [cont.]



For Employees and Dependents Aged 65+

- You must contact the Social Security Administration (SSA) regarding Medicare if you are over age 65 at retirement.
- At 65, you must enroll in Medicare Part A to avoid penalty. At retirement, you and/or your spouse must enroll in Medicare Part B in order to maintain your GIC insurance as a supplemental plan.
- At retirement, Medicare B becomes your primary coverage and your GIC plan becomes your supplemental plan.
- In 2024, the *standard* premium for Medicare Part B is \$174.70/month. Higher income earners may pay more.
- Visit Medicare.gov/eligibilitypremiumcalc to get an estimate of your Part B premium.

Medicare Enrollment with GIC Health Coverage:

https://www.mass.gov/info-details/medicare-enrollment-with-gic-health-coverage

Turning Age 65 Q&A Pamphlet

https://www.mass.gov/doc/turning-age-65-q-and-a/download





Health Insurance Benefits [cont.]

Medicare Basics

- If already enrolled in Medicare Part A, you will complete two forms:
 - ➤ To enroll in Medicare online, please go to the Social Security website: https://ssa.gov/medicareonly/
 - ➤ You may also retrieve the following forms to print at the Social Security website:
 - Application for Enrollment in Medicare Part B (Medical Insurance) CMS 40-B-This form is completed by you, the applicant
 - Request for Employment Information CMS L564 – This form is completed for you by your HR Benefits team, as we verify that you have had insurance coverage through Westfield State University
- You submit both forms to the Social Security Administration together

Medicare Basics

Part A	Free coverage for in-patient care in hospital, nursing facility, hospice care.	
Part B	Medically necessary and preventive services, ambulance services, mental health treatment and durable medical equipment.	
Part C	Private health insurance purchased to supplement Medicare.	
Part D	Prescription drug coverage.*	

* Do not enroll in Medicare Part D directly with the Social Security Administration if you wish to continue health insurance through the GIC, otherwise, the GIC will cancel your health insurance. While Medicare Part D will be part of your CVS/Silverscript coverage, you will not initiate that enrollment.







Health Insurance Benefits [cont.]



GIC Retiree Plan Options

Review the Commonwealth of Massachusetts Guide for GIC Benefits of Retirees and Survivors for premium cost and plan options:

https://www.mass.gov/doc/2024-2025-stateemployees-retirees-survivors-benefitsguide/download





Health Insurance Benefits [cont.]

Completing GIC Retiree Enrollment via MyGICLink

- GIC Retiree enrollment is completed using <u>MyGICLink</u>, GIC's member benefits portal *with assistance from your HR Benefits Team*.
- Important things to consider when enrolling:
 - > Your retirement date
 - ➤ Medicare numbers for yourself if over age 65 and any dependents over 65
 - ➤ Relationship documentation if adding spouse or any eligible dependents who are not already enrolled on your health insurance plan
 - > Health insurance election
 - Optional life insurance decision
 - ➤ GIC Retiree dental election







Health Insurance Benefits [cont.]

GIC Medicare Supplemental Plans

- Choose your GIC Medicare supplemental plan during your GIC Retiree enrollment using MyGICLink at: https://www.mass.gov/mygiclink-member-benefits-portal.
- Your GIC non-Medicare plan remains primary until the GIC processes your enrollment in the Medicare supplement plan
- The GIC Medicare supplement prescription coverage is not through CVS Caremark, but through CVS SilverScript
- The shift to the GIC Medicare Supplement plan and SilverScript occur effective the first day of a month but not always the same month
- You will get new medical insurance cards for both plans















Dental Insurance Options

at Retirement

Many options exist for dental insurance coverage, including (but not limited to):

- Enroll in GIC Retiree Dental Plan see next slide
- COBRA current employee Dental Plan
 - ➤ AFSCME employees: https://www.mpefund.org/retiree-cobra/
 - ➤ MSCA, APA, NUP, and NUC employees: https://bhe.healthplansinc.com/employers/cobra-rates/
- Commonwealth Connector (Delta, Altus) <u>www.mahealthconnector.org</u>







Dental Insurance Options

at Retirement [cont.]

GIC Retiree Dental

- As a Retiree, you are eligible for the GIC sponsored dental plan administered by Met Life. This coverage will begin the day after your active dental coverage ends, providing you make the required elections via MyGICLink member benefits portal.
- You can enroll upon retirement, upon involuntary loss of other coverage (end of COBRA period), or during the next GIC Annual Enrollment period.
- Enroll via MyGICLink with assistance from your HR Benefits team
- Once enrolled, if you discontinue coverage you cannot re-enroll.









Paid Leave

Accruals



Unused Vacation and Sick Buyouts

Accruals are paid out in the pay period following the last regular paycheck.

This payment includes:

- Unused Vacation 100% of balance is paid to you
- Unused Sick 20% of balance is paid to you

These payments are subject to federal and state withholding taxes.

Please note that Vacation time accruals are capped at 50 days (375 hours or 400 hours). Any hour accrued over the maximum will be forfeited and not be paid out to you.





Paid Leave

Accruals [cont.]



403(b) and 457(b) SMART Plan Deferrals

Some retirees may wish to defer some or all of their unused sick and vacation accrual buyouts to limit their total taxable income in their retirement year.

Unused vacation and sick accrual payments can be tax-deferred into the Mass. Board of Higher Education 403(b) plan with either Corebridge, Fidelity, or TIAA or the 457(b) SMART plan with Empower.

A one-time deferral form is needed to defer to each plan.

You can contribute to both plans and each has an independent limit. In 2024, the annual limits for an individual aged 50+:

Your HR Benefits team can provide you with the forms needed and answer any questions you may have about the process. Once completed, submit information to benefits@westfield.ma.edu **no later than 30 days** prior to retirement date.



Form submission links using DocuSign: 403(b) Salary Reduction Agreement form 457(b) Paycheck Contribution Election form



Additional Benefits

at Retirement

Vision Insurance: The GIC Retiree health coverage includes a Vision Discount program with Davis Vision.

Long Term Disability: Coverage will terminate automatically at retirement.

Optional Life Insurance: You may continue coverage, reduce, or cancel coverage effective the first day of any future month.

Once you decrease your GIC life insurance at retirement, you may never increase it.







Additional Benefits

at Retirement [cont.]

Flexible Spending Accounts

Your participation in Health Care Savings Account (HCSA) and Dependent Care Assistance Program (DCAP) will terminate as of midnight the day of termination and your HCSA cards will be inactivated. You will only be able to submit claims for eligible health care expenses that were incurred on or before your last day of active employment.

You may elect to continue to contribute to the HCSA account under COBRA by making direct payments on an after-tax basis.

- Your eligibility for COBRA will be determined by TASC.
- TASC will send the COBRA Qualifying Event Election Notice directly if you qualify for COBRA coverage.
- If you elect COBRA coverage for the Healthcare FSA, the amount billed to you will include a 2% administrative fee.







Additional Resources

at Retirement

MSRB

https://www.mass.gov/retirement-information-for-retirees-and-survivors-msrb

ORP

https://www.mass.edu/forfacstaff/orp/postemployment.asp

GIC

https://www.mass.gov/state-retiree-benefits



Your Westfield State University HR Benefits Team is available to assist you! <u>Benefits@westfield.ma.edu</u> or (413) 572-8476